INVESTMENT STRATEGY

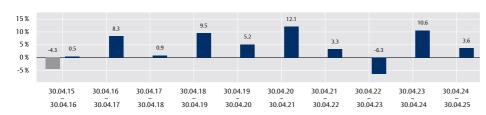
The Fund pursues an active investment approach. The Fund Manager can invest flexibly in the asset classes that appear attractive from his/her point of view in the respective capital market environment; the equity component is at least 25 per cent.

The basis for asset allocation is the Fund's own independent investment world view. The Fund deliberately does not follow any benchmark index. The primary objective is to generate sustainably attractive returns. Whether an individual investment is attractive is assessed within the framework of a thorough company analysis.

The risk-reward ratio is decisive for every investment decision; the potential return must clearly overcompensate for any risk of loss. The portfolio structure is based on the five guidelines of the Flossbach von Storch Pentagram diversification, quality, flexibility, solvency, and value. The composition of the portfolio is made by the Fund Manager exclusively in accordance with the criteria defined in the investment policy and is regularly reviewed and adjusted if necessary

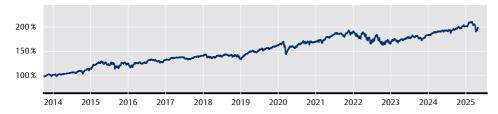
The investment strategy includes in-house valuation models, ESG integration, engagement, and the exercise of voting rights. In addition, exclusion criteria defined within the Sub-Fund's investment policy are taken into account. The Sub-Fund is categorized as an Article 8 product within the definition of the Disclosure Regulation (EU) 2019/2088 (SFDR). For detailed information on the objectives and investment policy, please refer to the current Sales Prospectus and the Key Information Document (PRIIP-KID).

ANNUAL PERFORMANCE IN EUR (IN %)2



Share class (net) in consideration with the maximum issue surcharge of 5% Share class (gross)

PERFORMANCE IN EUR SINCE 1 OCTOBER 2013 (GROSS, IN %)²



ACCUMULATED AND ANNUALISED PERFORMANCE IN EUR (GROSS, IN %)2



Source: Depositary and Flossbach von Storch, status: 30.04.25

EXPLANATORY NOTES REGARDING PERFORMANCE

Gross fund performance (BVI method) takes into account all costs incurred at fund level (for example, management fees), net fund performance also takes into account the subscription fee. Further costs may be charged individually at customer level (e.g. custody fees, commissions and other charges). Example calculation (net method): An investor wishes to buy shares with capital of \$\infty\$1,000. Based on a maximum subscription fee of 5%, \$\infty\$5 will be deducted from their investment as a one-off initial charge. In addition, custody fees may also be applied, which will further reduce the investor's return. The level of custody fees can be found in your bank's schedule of fees and services. Please refer to the cost details presented in this document to determine the maximum subscription fee for the share class of the sub-fund. The reference index is merely informative. It does not constitute any obligation from the fund manager to track the index or achieve the same performance. Past performance is not a reliable indicator of future performance.

CATEGORY: MULTI ASSET Data as per 30 April 2025

DE AT LU ADVERTISEMENT | Page 1 of 4

Securities ID No. (WKN)	A1XEQ3
ISIN	LU1038809049
Valor number	23834746
Domicile	Luxembourg
SFDR Category	Article 8
Share class	IT
Fund currency	EUR
Share class currency	EUR
Launch date	3 April 2014
Financial year end	30 September
Income utilisation	Accumulating
Authorised for distribution	AT, CH, DE, ES, FR, IT, LI, LU
Fund type	UCITS / FCP
Fund assets	EUR 10.70 billion
Redemption price	EUR 190.69
Minimum initial investment Minimum subsequent investment	-
Minimum initial investment	EUR 1,000,000.00
Minimum initial investment Minimum subsequent investment	EUR 1,000,000.00
Minimum initial investment Minimum subsequent investment Costs1	none 0.87 % p.a. 0.72 % p.a.
Minimum initial investment Minimum subsequent investment Costs¹ Ongoing charges which includes a	none 0.87 % p.a.
Minimum initial investment Minimum subsequent investment Costs¹ Ongoing charges which includes a management fee of	D.87 % p.a. 0.72 % p.a. 0.72 % p.a. 0.04 % p.a. Up to 10% of the gross unit value performance, but no more than 2.5% of the average value of the sub-fund's assets during the accounting period, provided that ti gross unit value at the end of an counting period exceeds the univalue at the end of the preceding accounting periods of the last 5 years (see the prospectus for further details). The payment is made
Minimum initial investment Minimum subsequent investment Costs¹ Ongoing charges which includes a management fee of Transaction costs	none 0.87 % p.a. 0.72 % p.a. 0.04 % p.a. Up to 10% of the gross unit value performance, but no more than 2.5% of the average value of the sub-fund's assets during the accounting period, provided that trigoss unit value at the end of ancounting period exceeds the univalue at the end of the preceding accounting periods of the last 5 years (see the prospectus for fur-
Minimum initial investment Minimum subsequent investment Costs¹ Ongoing charges which includes a management fee of Transaction costs Performance fee Redemption fee Exchange commission	none 0.87 % p.a. 0.72 % p.a. 0.72 % p.a. Up to 10% of the gross unit value performance, but no more than 2.5% of the average value of the sub-fund's assets during the accounting period, provided that t gross unit value at the end of an counting period exceeds the univalue at the end of the preceding accounting period exceeds the fundamental than the end of the preceding accounting periods of the last 5 years (see the prospectus for further details). The payment is madannually at the end of the accouning period. 0.00 % up to 3.00 %
Minimum initial investment Minimum subsequent investment Costs¹ Ongoing charges which includes a management fee of Transaction costs Performance fee Redemption fee Exchange commission	none 0.87 % p.a. 0.72 % p.a. 0.04 % p.a. Up to 10% of the gross unit value performance, but no more than 2.5% of the average value of the sub-fund's assets during the accounting period, provided that ti gross unit value at the end of ancounting period exceeds the univalue at the end of the preceding accounting periods of the last 5 years (see the prospectus for further details). The payment is madannually at the end of the accouning period. 0.00 % up to 3.00 % the units to be purchased for

Partial tax exemption for investors resident in Germany

Balanced mutual funds: at least 25 % of the value of the sub-fund is invested in equity investments. (Pursuant to Section 2 paragraph 7 German Investment Tax Act)

MANAGEMENT COMPANY

Flossbach von Storch Invest S.A. 2, rue Jean Monnet 2180 Luxembourg, Luxembourg www.fvsinvest.lu

BNP PARIBAS, Succursale de Luxembourg

60, avenue J.F. Kennedy, L-1855 Luxembourg, Luxembourg

¹ In addition to the management fee, the fund is charged further costs such as transfer agent fees, transaction costs, and various other charges. Further information about ongoing and one-off costs can be found in the key information document (PRIP-KID), the sales prospectus, and the most recent annual report.

² Until 03 April 2014, the performance was simulated using the performance of the I share class (LU0952573300) of the Flossbach von Storch - Multiple Opportunities II sub-fund. Any differences in the remuneration structure were taken into account in the simulation. Both the I share class and the IT share class have the same investment policy.

YTD: Most recent month-end performance since the beginning of the year YTQ: Performance since the beginning of the year to the end of the most recent quarter

TOP 10 EQUITY POSITIONS (IN %)

1.	RECKITT BENCKISER GROUP	3.54%
2.	MERCEDES-BENZ GROUP	2.95 %
3.	DEUTSCHE BÖRSE	2.89%
4.	UNILEVER	2.88%
5.	ADIDAS	2.79%
6.	BERKSHIRE HATHAWAY B	2.68%
7.	DIAGEO	2.65 %
8.	NESTLE	2.57 %
9.	BMW ST	2.53 %
10.	ROCHE HOLDING	2.49%
Total	·	27.97 %

TOP 10 SECTORS FOR EQUITIES (IN %)

1.	Consumer Staples	21.40%		
2.	Consumer Discretionary	18.99%		
3.	Financials	17.15 %		
4.	Health Care	16.50%		
5.	Information Technology	13.24%		
6.	Industrials	9.46 %		
7.	Communication Services	2.20%		
8.	Materials	1.07 %		
Tota		100.01 %		
Courses Danasitans and Florebach you Storeh				


Source: Depositary and Flossbach von Storch, status: 30.04.25

Source: Depositary and Flossbach von Storch,

status: 30.04.25

At present 65 securities are included in the portfolio, of which 53 are equities.

ASSET ALLOCATION (IN %)



* Please note: equity index derivatives may include futures and delta-weighted options on indices Source: Depositary and Flossbach von Storch, status: 30.04.25

CURRENCIES AFTER HEDGING IN EUR (IN %)

EUR	45.09 %
USD	36.96%
GBP	6.31%
CHF	6.10%
DKK	2.39%
INR	1.15 %
CAD	1.06 %
JPY	0.69 %
SEK	0.24%
Total	99.99%

Source: Depositary and Flossbach von Storch, status: 30.04.25

MONTHLY COMMENTARY

On 2 April, Donald Trump shocked the USA's trading partners with extensive tariff restrictions. Against a backdrop of significant stock market losses, rapidly rising yields on US Treasuries and a depreciation of the US dollar, Trump backtracked during the month and announced numerous suspensions of 'reciprocal' tariffs on goods from abroad. The announcements had the desired effect. Over the course of the month, the equity and bond markets recouped some of their interim losses. The MSCI World equity index, for example, turned a temporary loss of 11% (calculated in euros) into a loss of just under 4% by the end of April. Yields on 10-year US Treasuries were back at 4.16% at the end of the month, after temporarily rising 40 basis points in the middle of the month. Investors in the eurozone were weighed down by developments on the currency market, with the US dollar depreciating by 4.7% against the euro in April. Gold rose by 5.3% in US dollar terms, with a corresponding gain of 0.6% in euro terms. Even though we are still a long way from a debt crisis, this precious metal is also benefiting from declining confidence in US Treasuries and the US dollar as the world's reserve currency.

The start of the first-quarter reporting season was marked by uncertainty. Executive boards of international companies reported widespread caution on the part of customers, which could have a significant impact on the global economy starting in the second quarter if Trump pushes through his tariff policy. Even though the capital market appears to be serving as a corrective for Trump, we believe it is appropriate to be more cautious in this environment, especially given the high market valuations. We therefore expanded our hedge against the equity market when prices recovered at the end of April and currently hold 59% of the fund's assets in equities, which is less than the average for previous years. As the unpredictability of the US administration could also pose risks for the global reserve currency, we reduced our hedge against the US dollar in April. The net dollar exposure in the portfolio is now only 37%.

In April, shares in cosmetics manufacturer L'Oréal, industrial conglomerate Amphenol from the USA and German IT service provider Bechtle made the highest positive contributions to the portfolio. Shares in consumer goods manufacturers Reckitt Benckiser, Pepsi and Nike performed poorly following weak quarterly figures. The Fund price outperformed the global equity market in April, falling by -2.4 %, and recorded lower volatility over the course of the month.

CATEGORY: MULTI ASSET Data as per 30 April 2025

DE AT LU ADVERTISEMENT | Page 2 of 4

FUND MANAGEMENT



"Active, benchmarkindependent portfolio management always starts with a blank sheet of paper."

Dr. Bert Flossbach Simon Jäger, CFA Dr. Kai Lehmann, CFA Jonas Nahry Dr. Tobias Schafföner

AWARDS

Morningstar Rating™ overall*:



* Morningstar Rating™ overall: © (2025)
Morningstar Inc. All rights reserved. The
information contained herein: (1) is protected by
copyright for Morningstar and / or its content
providers; (2) may not be copied or distributed,
and (3) is not guaranteed with regard to its
accuracy, completeness, or timeliness. Neither
Morningstar nor its content providers are liable
for any damages or losses that may result from
the use of this information. Ratings refer to the
previous month.

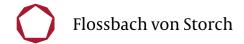
For more information on Morningstar's ratings, please visit: http://www.morningstar.co.uk/uk/help/Method

http://www.morningstar.co.uk/uk/help/Methodology.aspx

The Morningstar Rating shown here is based on a so-called "Track Record Extension". This extension of the performance history implies that a back-calculation has taken place. The performance which is given dates back to before the launch of these sub-funds. The simulated performance corresponds to the methodology which is set out in the relevant Morningstar Extended Performance Methodology Paper. For more information please go to:

http://www.morningstar.co.uk/uk/glossary/12610 6/track-record-extension.aspx

status: 31.03.25



OPPORTUNITIES

- + Flexible investment policy without benchmarking.
- + Risk is broadly diversified by investing in a range of asset classes (e.g. equities, bonds, convertible bonds and precious metals indirect). Market potential can be exploited by investing across a wide range.
- + Investing in assets denominated in a foreign currency can have a positive impact on unit values as a result of exchange rate movements.
- + Derivatives can be used to increase potential yields.
- + Precious metals [indirect] (e.g. in the form of gold) can be used to increase potential yields.

RISKS

- Market risks: The securities in which the Management Company invests the sub-fund assets present opportunities for gain but also the possibility of risk. The ESG criteria restrict the selection of target investments in terms of category and number, sometimes considerably. If a sub-fund invests directly or indirectly in securities and other assets, it is subject to many general trends and tendencies on the markets, which are sometimes attributable to irrational factors, particularly on the securities markets. Losses can occur when the market value of the assets decreases against the cost price. If a unit holder disposes of units in a sub-fund at a time when the quoted price of the sub-fund assets is less than at the time of investment, then the unit holder will not recover the full value of the investment. While each sub-fund constantly strives to achieve growth, growth cannot be guaranteed. The risk exposure of the investor is, however, limited to the sum invested. There is no obligation to make additional capital contributions beyond investors' investments.
- Currency risks: If a sub-fund holds assets which are denominated in foreign currencies, it shall be subject
 to currency risk. In the event of a devaluation of the foreign currency against the reference currency of
 the subfund, the value of the assets held in foreign currencies shall fall.
- Credit risks: The fund may invest part of its assets in bonds. The issuers of these bonds could become
 insolvent, causing the bonds to lose some or all of their value.
- Interest change risks: Investing in securities at a fixed rate of interest is connected with the possibility
 that the current interest rate at the time of issuance of a security could change. If the current interest
 rate increases as against the interest at the time of issue, fixed rate securities will generally decrease in
 value. Conversely, if the current interest rate falls, fixed rate securities will increase.
- Risks relating to the use of derivatives: The fund may enter into derivative transactions for the purposes listed in the key information document (PRIIP-KID) and the sales prospectus. This means increased opportunities, but also increased risk of losses. The use of derivatives to hedge against losses may also reduce the profit opportunities of the fund.
- Risks of precious metals and commodities: Precious metals and commodities may be subject to greater price fluctuations. Trading prices may also fall.

Please read the Prospectus and particularly the RISK WARNINGS section and the specific annex of the subfund to understand the risks and benefits of this product.

CATEGORY: MULTI ASSET Data as per 30 April 2025

DE AT LU ADVERTISEMENT | Page 3 of 4

INVESTOR PROFILE


GROWTH-ORIENTED:

The fund is appropriate for growth-oriented investors. Due to the composition of the net subfund assets, there is a high degree of risk but also a high degree of profit potential. The risks may consist in particular of currency risk, credit risk and price risk, as well as market interest rate risks.

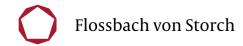
INVESTMENT HORIZON:

Long-term: over 5 years

RISK INDICATOR



The risk indicator assumes you keep the product for 5 years. The actual risk can vary significantly if you cash in at an early stage and you may get back less. The summary risk indicator is a guide to the level of risk of this product compared to other products. It shows how likely it is that the product will lose money because of movements in the markets or because we are not able to pay you. We have classified this product as 3 out of 7, which is a medium-low risk class. This rates the potential losses from future performance at a medium-low level, and poor market conditions are unlikely to impact our capacity to pay you.



LEGAL NOTICE

One of the purposes of this document is to serve as advertising material.

This publication does not constitute an offer to sell, purchase or subscribe to securities or other assets. The information and estimates contained herein do not constitute investment, legal and/or tax advice or any other form of recommendation. In particular, this information is not a replacement for suitable investor and product-related advice and, if required, advice from legal and/or tax advisers. Detailed information about the fund(s) can be found in the sales prospectus as well as in the articles of association, management regulations or contract conditions, in conjunction with the latest respective audited annual report and semi-annual report, if the latter is published later than the most recent annual report. These documents form the sole binding basis for any purchase. The said documents and the Key Information Document (PRIIP-KID) are available free of charge in English and German (and, as required, further languages) from the respective management company or the custodian/depositary or from agents in those countries where the funds have been admitted for distribution. You can view the aforementioned documents at any time via https://www.fvsinvest.lu/. For the summary of investor rights with additional information regarding legal disputes, please refer to the website https://www.fvsinvest.lu/investor-rights. The management company may make any country-specific adjustments to the distribution authorisation, including the revocation of distribution regarding its investment funds.

The information contained and opinions expressed in this publication reflect the views of Flossbach von Storch at the time of publication and are subject to change without prior notice. Forward-looking statements reflect the judgement and future expectations of Flossbach von Storch. Actual performance and results may, however, differ materially from such expectations. All information has been compiled with care. However, no guarantee is given as to the accuracy and completeness of information and no liability is accepted. The value of any investment can fall as well as rise and you may not get back the amount you invested. In connection with the brokerage of fund units/shares, Flossbach von Storch and/or its distribution partners may receive reimbursements from costs charged to the fund by the management company in accordance with the relevant sales prospectus. The tax treatment of the investment depends on the investor's personal circumstances and may be subject to change. For more information please consult your professional tax adviser.

The units/shares issued by this fund may only be offered for purchase or sold in jurisdictions in which such offer or sale is permitted. Accordingly, the units/shares of this fund must not be offered for purchase or sold neither within the USA nor to or for the account of US citizens or US persons domiciled in the USA. Additionally, the units/shares issued by this fund must not be offered for purchase or sold to "US-Persons" and/ or entities, which are owned by one or more "US-Persons" based on the definitions set out in the "Foreign Account Tax Compliance Act (FATCA)". This document and the information contained herein must not be distributed in the USA. The distribution and publication of this document as well as the offer or sale of the fund's units/shares may also be subject to restrictions in other jurisdictions.

The latest net asset value (NAV) of the fund can be obtained from the management company's website.

Past performance is not a reliable indicator of future performance.

The document issued in German is legally binding. This English translation is only for the purpose of convenience.

A comprehensive glossary of topics and terms (in German) can also be found at http://www.flossbachvonstorch.com/glossar/.

© 2025 Flossbach von Storch. All rights reserved.

CATEGORY: MULTI ASSET Data as per 30 April 2025

DE AT LU ADVERTISEMENT | Page 4 of 4

CONTACTS FOR INVESTORS

Sales and information agent in Germany

Flossbach von Storch SE Ottoplatz 1, 50679 Cologne

Germany

Phone: +49. 221. 33 88-290 E-Mail: info@fvs.com

Web: www.flossbachvonstorch.de

Sales and information agent in Austria

Flossbach von Storch SE Zweigniederlassung Österreich (Austrian Branch) Schottenring 2-6, 1010 Vienna Austria

Phone: +43. 1. 253 70 18-0 E-Mail: info@fvs.com

Web: www.flossbachvonstorch.at

Paying agent in Austria

Erste Bank der oesterreichischen Sparkassen AG Am Belvedere 1, 1100 Vienna

Austria

Contact in Switzerland

Flossbach von Storch Invest S.A., Vertretung Zürich Fraumünsterstrasse 21, 8001 Zurich

Switzerland

Phone: +41, 44, 21 73-700 E-Mail: info.ch@fvsag.com Web: www.flossbachvonstorch.ch

Representative in Switzerland

FIRST INDEPENDENT FUND SERVICES AG Feldeggstrasse 12, 8008 Zurich Switzerland

Phone: +41. 44. 20 61-640 E-Mail: info@fifs.ch

Paying agent in Switzerland

Banque Cantonale de Genève Quai de L'Île 17, 1204 Geneva Switzerland

Paying agent in Liechtenstein

VP Bank AG

Aeulestrasse 6, 9490 Vaduz Liechtenstein