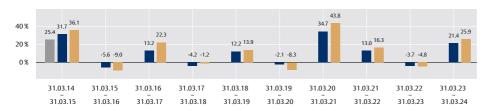
## Flossbach von Storch -Global Quality - I<sup>2</sup>

#### INVESTMENT STRATEGY

Flossbach von Storch - Global Quality is a globally diversified equity fund with an active and focused investment approach. At least 60 per cent of the Fund's assets are invested directly in equities and equity funds. The investment focus is on first-class, highly capitalised business models that are growing at an above-average rate and reliably, are highly profitable and stable, and are led by entrepreneurial management teams. The quality assessment of the business models and the weighing of the risk-reward ratio within the framework of the company valuation are decisive for every investment decision. The fund management pursues a long-term investment horizon and understands risk as an economic dimension. As a rule, investments are made in a maximum of 50 companies. Other in-house valuation models include ESG issues, engagement, and voting. In addition, exclusion criteria defined within the framework of the Sub-Fund's investment policy are taken into account. The Sub-Fund is actively managed. The portfolio is composed by the fund manager exclusively in accordance with the criteria defined in the investment policy, reviewed regularly and adjusted if necessary. The performance of the Sub-Fund is compared using the MSCI World Net Total Return Index as a benchmark. The fund manager is not linked to the index at any time when making investment decisions and the portfolio composition. Therefore, the performance of the Sub-Fund may differ significantly from the benchmark shown. The Sub-Fund is classified as an Article 8 product under the Disclosure Regulation (EU) 2019/2088 (SFDR). For detailed information on the objectives and investment policy, please refer to the most recent sales prospectus and the Key Information Document (PRIIP-KID).

## ANNUAL PERFORMANCE IN EUR (IN %)3



Share class (net) in consideration with the maximum issue surcharge of 5 %
Share class (gross)

Reference index: MSCI World Net Total Return EUR Index

## PERFORMANCE IN EUR SINCE 19 MAY 1999<sup>3</sup>



## ACCUMULATED PERFORMANCE IN EUR (GROSS, IN %)3

	1 month	2024 YTD	1 year	3 years	5 years	10 years	since 19.05.99
Share class	+1.41%	+7.61%	+21.38%	+32.08%	+74.30%	+163.39%	+416.68%
Reference index	+3.42 %	+11.37 %	+25.86 %	+39.40 %	+83.82%	+213.19%	+327.13%

## ANNUALISED PERFORMANCE IN EUR (GROSS, IN $\%)^3$

	1 year	3 years	5 years	10 years
Share class	+21.38%	+9.71%	+11.74%	+10.16%
Reference index	+25.86%	+11.70%	+12.93%	+12.08%

Source: Depositary and SIX Financial Information, status: 31.03.24

## **EXPLANATORY NOTES REGARDING PERFORMANCE**

Gross fund performance (BVI method) takes into account all costs incurred at fund level (for example, management fees), net fund performance also takes into account the subscription fee. Further costs may be charged individually at customer level (e.g. custody fees, commissions and other charges). Example calculation (net method): An investor wishes to buy shares with capital of €1,000. Based on a maximum subscription fee of 5 %, € 50 will be deducted from their investment as a one-off initial charge. In addition, custody fees may also be applied, which will further reduce the investor's return. The level of custody fees can be found in your bank's schedule of fees and services. Please refer to the cost details presented in this document to determine the maximum subscription fee for the share class of the sub-fund. The reference index is merely informative. It does not constitute any obligation from the fund manager to track the index or achieve the same performance. Past performance is not a reliable indicator of future performance.

## CATEGORY: EQUITIES Data as per 31 March 2024

## DE AT LU ADVERTISEMENT | Page 1 of 4

Securities ID No. (WKN)	A0M1D3
ISIN	LU0320532970
Valor number	3399140
Domicile	Luxembourg
SFDR Classification	Article 8
Share class	ı
Fund currency	EUR
Share class currency	EUR
Launch date	11 October 2007³
Financial year end	30 September
Income utilisation	Distribution
Authorised for distribution	AT, CH, DE, LI, LU
Fund type	UCITS / FCP
Fund assets	EUR 891.26 million
Redemption price	EUR 450.10
Minimum initial investment	EUR 1,000,000.00
Minimum subsequent investment	none
Costs <sup>1</sup>	
Ongoing charges	0.78%
which includes a management fee of	0.68 % p.a.
Transaction costs	0.03 % p.a.
Performance fee	none
Redemption fee	0.00%
Exchange commission	up to 3.00 %
(based on the unit value of the benefit of the relevant di	
Denenic of the relevant di	

## Partial tax exemption for investors resident in Germany

**Equity funds:** more than 50 % of the value of the sub-fund is invested in equity investments. (Pursuant to Section 2 paragraph 6 German Investment Tax Act)

## MANAGEMENT COMPANY

Flossbach von Storch Invest S.A. 2, rue Jean Monnet 2180 Luxembourg, Luxembourg www.fvsinvest.lu

## DEPOSITARY

DZ PRIVATBANK S.A.

4, rue Thomas Edison, 1445 Strassen, Luxembourg

<sup>1</sup> In addition to the management fee, the fund is charged further costs such as transfer agent fees, transaction costs, and various other charges. Further information about ongoing and one-off costs can be found in the key information document (PRIIP-KID), the sales prospectus, and the most recent annual report.

<sup>2</sup> Effective 1 July 2016 the sub-fund "Flossbach von Storch - Global Equity" was renamed as "Flossbach von Storch - Global Quality". Simultaneously there was a change in the investment strategy as well as the fund manager.

<sup>3</sup> The I class of shares presented here was launched on 11 October 2007 and has a different fee structure to the other classes of shares in the fund. Performance for the period to 10 October 2007 was calculated using the fee structure of the I class of shares.

## Flossbach von Storch -Global Quality - I

## TOP 10 HOLDINGS (IN %)

1.	BERKSHIRE HATHAWAY B	5.23 %
2.	MICROSOFT	3.89%
3.	ALPHABET - CLASS A	3.44%
4.	CONSTELLATION SOFTWARE	3.38%
5.	AMPHENOL	3.29%
6.	DANAHER	2.97 %
7.	SAP	2.86%
8.	CHARLES SCHWAB	2.85%
9.	RECKITT BENCKISER GROUP	2.85 %
10.	AMAZON.COM	2.83 %
Tota	I	33.59%

Source: Depositary and Flossbach von Storch,

status: 31.03.24

The portfolio currently contains 44 securities.

......

## TOP 10 SECTORS (IN %)

1.	Financials	25.85%
2.	Information Technology	21.99%
3.	Health Care	15.77 %
4.	Consumer Staples	14.23%
5.	Industrials	13.89%
6.	Communication Services	5.35 %
7.	Consumer Discretionary	2.92%

Source: Depositary and Flossbach von Storch.

status: 31 03 24

## **CURRENCIES AFTER HEDGING IN EUR (IN %)**

USD	66.74%
EUR	12.58 %
CHF	5.26 %
CAD	3.38 %
GBP	2.85 %
HKD ■	2.72 %
DKK	2.49 %
INR	2.14%
SEK	1.84 %
Communication and Elevation by Communication	

Source: Depositary and Flossbach von Storch, status: 31.03.24

#### MORE FUNDS DATA

Cash	3.13 %
Source: Depositary and Flossbach von Storch,	
status: 31.03.24	

## **TOP 10 COUNTRIES (IN %)**

1.	USA	62.55 %
2.	Germany	5.82 %
3.	United Kingdom	5.77 %
4.	Switzerland	5.28%
5.	France	3.65 %
6.	Ireland	3.64%
7.	Canada	3.48 %
8.	Denmark	2.56 %
9.	India	2.55 %
10.	Sweden	1.89%

Source: Depositary and Flossbach von Storch,

status: 31.03.24

## MONTHLY COMMENTARY

Sentiment on the equity markets remained generally favourable in March. The MSCI World global equity index (in euros, including dividends) rose by a good 3.4% over the month, marking the strongest quarter since the second quarter of 2020. Even though the corporate reporting season was largely over, there were some notable developments in the portfolio at the level of individual holdings. On the negative side, shares in Reckitt Benckiser were negatively impacted by a surprising court ruling in the USA regarding a lawsuit based on allegedly inadequate risk warnings on infant formula products for premature babies. The company intends to appeal the judgement, and some of the plaintiffs' arguments appear questionable. However, in US litigation law, class actions are often heard by juries made up of laypersons. Expensive fines or out-of-court settlements can therefore never be ruled out, even in such cases. The company's shares therefore made a negative contribution to value in March. By contrast, 3M shares made a positive contribution to value: over the course of the month, the company prepared the spin-off of its healthcare division, which was finally distributed to shareholders on 1 April, and announced details of the project at a capital markets day for the division.

**CATEGORY: EQUITIES** Data as per 31 March 2024

DE AT LU ADVERTISEMENT | Page 2 of 4

### FUND MANAGEMENT



Fund manager at Flossbach von Storch since 2016.



Michael Altintzoglou Deputy fund manager at Flossbach von Storch since 2014.



**Ludwig Palm** Deputy fund manager at Flossbach von Storch since 2012.

## **AWARDS**

## Morningstar Rating™ overall\*:

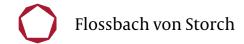


\* Morningstar Rating™ overall: © (2024) Morningstar Inc. All rights reserved. The information contained herein: (1) is protected by copyright for Morningstar and / or its content providers; (2) may not be copied or distributed, and (3) is not guaranteed with regard to its accuracy, completeness, or timeliness. Neither Morningstar nor its content providers are liable for any damages or losses that may result from the use of this information. Ratings refer to the previous month.

For more information on Morningstar's ratings,

http://www.morningstar.co.uk/uk/help/Methodol ogy.aspx

status: 29.02.24



# Flossbach von Storch -Global Quality - I

#### OPPORTUNITIES

- + These funds aim to exploit growth opportunities on global equity markets.
- + Investing in assets denominated in a foreign currency can have a positive impact on unit values as a result of exchange rate movements.
- + Derivatives can be used to increase potential yields.

#### RISKS

- Equity markets and thus also unit values can experience severe fluctuations in response to market developments. The result can be a fall in the trading price. ESG criteria can restrict the selection of target investments in terms of category and number, sometimes considerably.
- Investing in assets denominated in a foreign currency can have a negative impact on unit values as a result of exchange rate movements.
- Where used, derivatives can have a greater negative impact on the fund value than would be the case if the assets were acquired directly. This can affect the fund's risk profile and volatility (tendency for the price to fluctuate).

Please read the Prospectus and particularly the RISK WARNINGS section and the specific annex of the subfund to understand the risks and benefits of this product.

CATEGORY: EQUITIES
Data as per 31 March 2024

DE AT LU ADVERTISEMENT | Page 3 of 4

#### **INVESTOR PROFILE**


## **GROWTH-ORIENTED:**

The fund is appropriate for growth-oriented investors. Due to the composition of the net subfund assets, there is a high degree of risk but also a high degree of profit potential. The risks may consist in particular of currency risk, credit risk and price risk, as well as market interest rate risks.

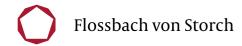
## **INVESTMENT HORIZON:**

Long-term: over 5 years

#### RISK INDICATOR



The risk indicator assumes you keep the product for 5 years. The actual risk can vary significantly if you cash in at an early stage and you may get back less. The summary risk indicator is a guide to the level of risk of this product compared to other products. It shows how likely it is that the product will lose money because of movements in the markets or because we are not able to pay you. We have classified this product as 4 out of 7, which is a medium risk class. This rates the potential losses from future performance at a medium level, and poor market conditions could impact our capacity to pay you.



## Flossbach von Storch -Global Quality - I

### **LEGAL NOTICE**

One of the purposes of this document is to serve as advertising material.

This publication does not constitute an offer to sell, purchase or subscribe to securities or other assets. The information and estimates contained herein do not constitute investment, legal and/or tax advice or any other form of recommendation. In particular, this information is not a replacement for suitable investor and product-related advice and, if required, advice from legal and/or tax advisers. Detailed information about the fund(s) can be found in the sales prospectus as well as in the articles of association, management regulations or contract conditions, in conjunction with the latest respective audited annual report and semi-annual report, if the latter is published later than the most recent annual report. These documents form the sole binding basis for any purchase. The said documents and the Key Information Document (PRIIP-KID) are available free of charge in English and German (and, as required, further languages) from the respective management company or the custodian/depositary or from agents in those countries where the funds have been admitted for distribution. You can view the aforementioned documents at any time via https://www.fvsinvest.lu/. For the summary of investor rights with additional information regarding legal disputes, please refer to the website https://www.fvsinvest.lu/investor-rights. The management company may make any country-specific adjustments to the distribution authorisation, including the revocation of distribution regarding its investment funds.

The information contained and opinions expressed in this publication reflect the views of Flossbach von Storch at the time of publication and are subject to change without prior notice. Forward-looking statements reflect the judgement and future expectations of Flossbach von Storch. Actual performance and results may, however, differ materially from such expectations. All information has been compiled with care. However, no guarantee is given as to the accuracy and completeness of information and no liability is accepted. The value of any investment can fall as well as rise and you may not get back the amount you invested. In connection with the brokerage of fund units/shares, Flossbach von Storch and/or its distribution partners may receive reimbursements from costs charged to the fund by the management company in accordance with the relevant sales prospectus. The tax treatment of the investment depends on the investor's personal circumstances and may be subject to change. For more information please consult your professional tax adviser.

The units/shares issued by this fund may only be offered for purchase or sold in jurisdictions in which such offer or sale is permitted. Accordingly, the units/shares of this fund must not be offered for purchase or sold neither within the USA nor to or for the account of US citizens or US persons domiciled in the USA. Additionally, the units/shares issued by this fund must not be offered for purchase or sold to "US-Persons" and/ or entities, which are owned by one or more "US-Persons" based on the definitions set out in the "Foreign Account Tax Compliance Act (FATCA)". This document and the information contained herein must not be distributed in the USA. The distribution and publication of this document as well as the offer or sale of the fund's units/shares may also be subject to restrictions in other jurisdictions.

The latest net asset value (NAV) of the fund can be obtained from the management company's website.

## Past performance is not a reliable indicator of future performance.

The document issued in German is legally binding. This English translation is only for the purpose of convenience.

A comprehensive glossary of topics and terms (in German) can also be found at http://www.flossbachvonstorch.com/glossar/.

© 2024 Flossbach von Storch. All rights reserved.

CATEGORY: EQUITIES
Data as per 31 March 2024

DE AT LU ADVERTISEMENT | Page 4 of 4

#### CONTACTS FOR INVESTORS

## Sales and information agent in Germany

Flossbach von Storch AG Ottoplatz 1, 50679 Cologne

Germany

Phone: +49.221.33.88-290 E-Mail: info@fvsag.com

Web: www.flossbachvonstorch.de

### Paying agent in Austria

Erste Bank der oesterreichischen Sparkassen AG

("Erste Bank")

Am Belvedere 1, 1100 Vienna

Austria

### Contact in Switzerland

Flossbach von Storch AG Fraumünsterstrasse 21, 8001 Zurich

Switzerland

Phone: +41 44 217 37 00 E-Mail: info.ch@fvsag.com Web: www.flossbachvonstorch.ch

## Representative in Switzerland

IPConcept (Schweiz) AG Münsterhof 12, 8001 Zurich Switzerland

Switzeriand

Phone: +41 44 224 32 00

E-Mail: fondsvertretung.ch@ipconcept.com

Fax: +41 44 224 32 28

## Paying agent in Switzerland

DZ PRIVATBANK (Schweiz) AG Münsterhof 12, 8001 Zurich Switzerland

## Paying agent in Liechtenstein

VP Bank AG

Aeulestrasse 6, 9490 Vaduz

Liechtenstein